






Focus on what matters

FY 2020 Results Roadshow 30-31 March 2021





Disclaimer

This document has been issued by Scout24 AG (the "Company" and, together with its direct and indirect subsidiaries, the "Group") and does not constitute or form part of and should not be construed as any offer or invitation to sell or issue, or any solicitation of any offer to purchase or subscribe for, any securities of the Company, nor shall any part of it nor the fact of its distribution form part of or be relied on in connection with any contract or investment decision, nor does it constitute a recommendation regarding the securities of the Company or any present or future member of the Group.

All information contained herein has been carefully prepared. However, no reliance may be placed for any purposes whatsoever on the information contained in this document or on its completeness. No representation or warranty, express or implied, is given by or on behalf of the Company or any of its directors, officers or employees or any other person as to the accuracy or completeness of the information or opinions contained in this document and no liability whatsoever is accepted by the Company or any of its directors, officers or employees nor any other person for any loss howsoever arising, directly or indirectly, from any use of such information or opinions or otherwise arising in connection therewith.

The information contained in this presentation is subject to amendment, revision and updating. Certain statements, beliefs and opinions in this document are forward-looking, which reflect the Company's or, as appropriate, senior management's current expectations and projections about future events. By their nature, forward-looking statements involve a number of risks, uncertainties and assumptions that could cause actual results or events to differ materially from those expressed or implied by the forward-looking statements. These risks, uncertainties and assumptions could adversely affect the outcome and financial effects of the plans and events described herein. Statements contained in this document regarding past trends or activities should not be taken as a representation that such trends or activities will continue in the future. The Company does not undertake any obligation to update or revise any information contained in this presentation (including forward-looking statements), whether as a result of new information, future events or otherwise. You should not place undue reliance on forward-looking statements, which speak only as of the date of this document.

This document is not an offer of securities for sale in the United States of America. Securities may not be offered or sold in the United States of America absent registration or an exemption from registration under the U.S. Securities Act of 1933, as amended. Neither this document nor any copy of it may be taken or transmitted into the United States of America, its territories or possessions or distributed, directly or indirectly, in the United States of America, its territories or possessions or to any US person.

By attending, reviewing or consulting the presentation to which this document relates or by accepting this document you will be taken to have represented, warranted and undertaken that you have read and agree to comply with the contents of this notice.

Nothing in this document constitutes tax advice. Persons should seek tax advice from their own consultants or advisors when making investment decisions.

Quarterly figures are unaudited.



In 2020, we delivered on our ecosystem strategy and made significant progress with key product and market initiatives

Customer needs Acquire new mandates Efficient marketing Build a brand

Key 2020 initiatives Covid-19 action plan Media campaign Enhanced RLE Membership migration FLOWFACT



Customer needs Find a new home or business place Personalised search journey Maximised transparency & guidance

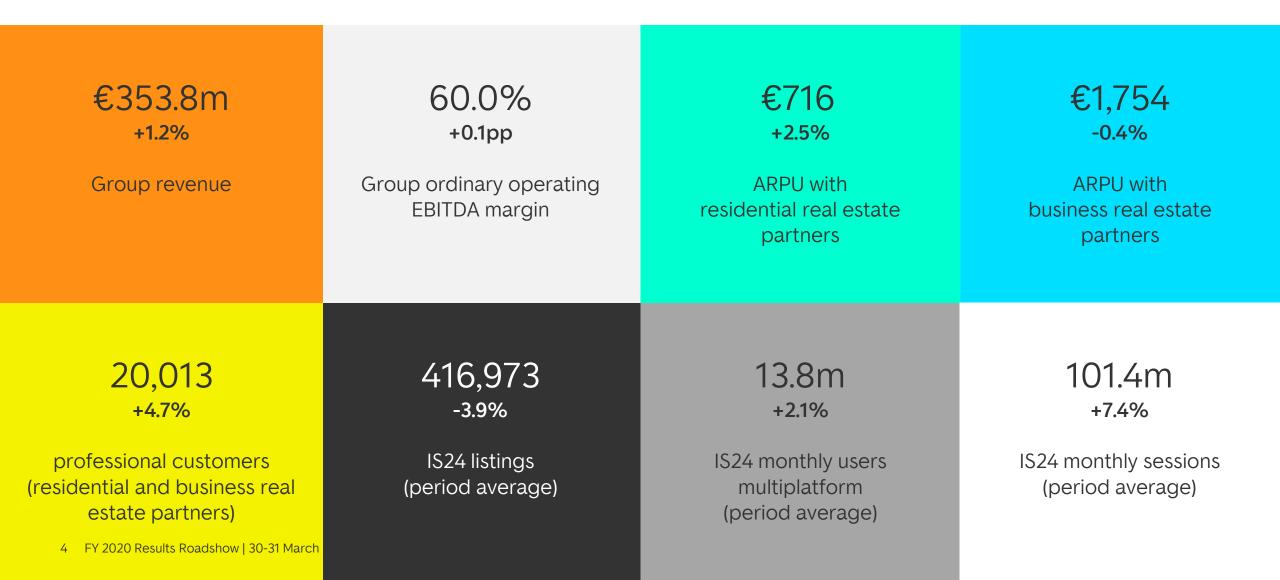
> Key 2020 initiatives TenantPlus+ and BuyerPlus+ Online viewings Reworked price atlas

Customer needs Sell fast & for the best price Find the right tenant Safe & efficient transaction

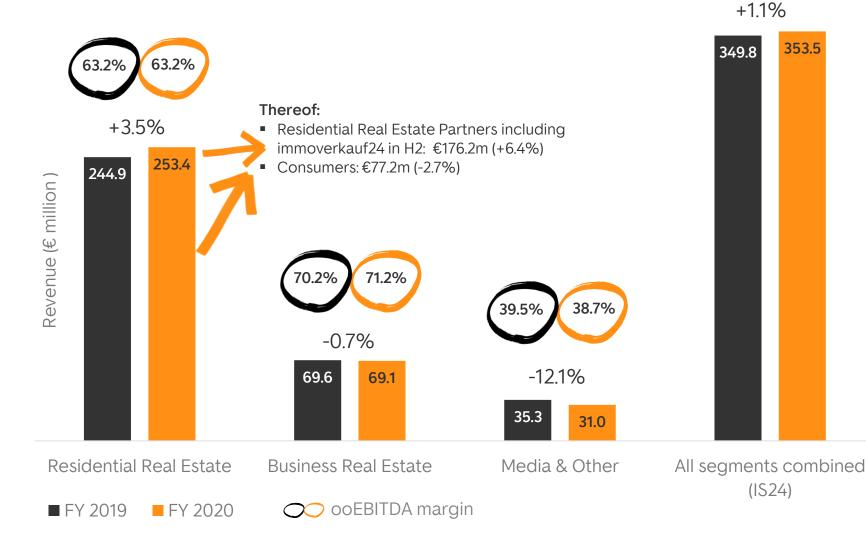
Key 2020 initiatives Free listings LandlordPlus+ Digital rental contract Enhanced online valuation immoverkauf24



Our 2020 results are proof of a resilient business model and underpin our distinct market leadership



We fully met our annual guidance with Q4 turning out as the strongest revenue quarter ever in the IS24 history



62.2%

62.6%

Q4 2020 IS24 revenue: €91.1m (+1.3%)

Q4 2020 IS24 oo EBITDA margin: 61.7% (-0.9pp)

Scout24



We strengthened the relationship with our professional customers and created strong momentum for future growth



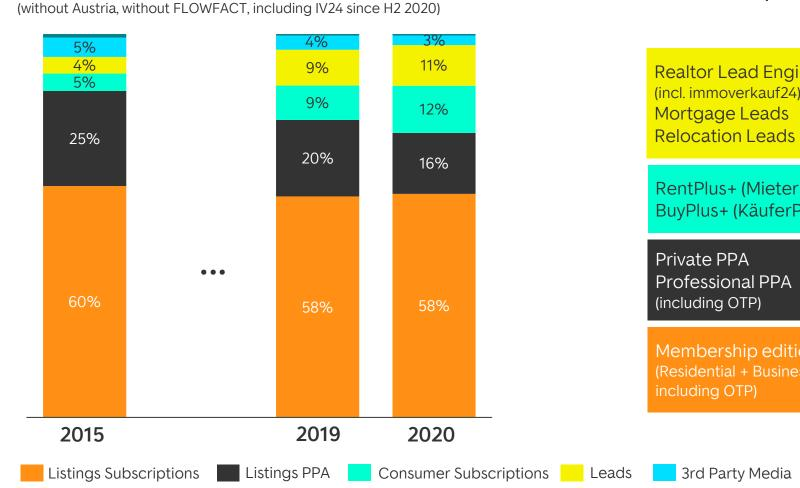
	Q4 2020	Q4 2019	+/-	FY 2020	FY 2019	+/-
Residential real estate partners Residential agents and property managers, finance partners (# of core customers ¹ end of period)	17,213	16,344	+5.3 %	17,213	16,344	+5.3 %
Residential real estate partner ARPU ² (€/month)	717	718	-0.2 %	716	698	+2.5 %
Business real estate partners Commercial agents, project developers, new home builders (# of core customers ¹ end of period)	2,800	2,774	+0.9 %	2,800	2,774	+0.9 %
Business real estate partner ARPU ² (€/month)	1,801	1,828	-1.5 %	1,754	1,761	-0.4 %

1 Customers with an existing contract containing an obligation for payment which entitles the customer to publish more than one object within the runtime of the contract

2 Average revenue per user per month, calculated by dividing the revenue generated with the respective core customer in the reported period by the average number of core customers in this period (calculated from the opening and closing balance) further divided by the number of months in the corresponding period



Our transition towards full transaction monetisation is working: from Classifieds to Ecosystem!



Product examples

Realtor Lead Engine (incl. immoverkauf24) Mortgage Leads **Relocation Leads** RentPlus+ (MieterPlus+) BuyPlus+ (KäuferPlus+) Private PPA **Professional PPA** (including OTP) Membership editions

Other

More diversified revenue base in 2020 (vs. 2015):

- 74% (vs. 85%) of revenues linked to core listing product
- 23% (vs. 9%) complementary high growth product revenues
- 3% (vs. 6%) contribution from 3rd party advertising & other
- Leads revenues pushed by RLE (+67% yoy)
- Consumer subscriptions pushed by RentPlus+ (+30% yoy)
- Recurring revenue base up to 81% (vs. 69% in 2015)

Breakdown of ImmoScout24 revenue streams



The current trading gives us confidence on our 2021 outlook for the Group

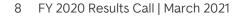
- We see reduced listing activity due to a mix of:
 - Covid-19 / lockdown effect
 - Bestellerprinzip effect
 - General market trend of reduced transactions
- Traffic implies significant demand increase
- Revenue and earnings development in line with expectations
- Continued customer growth
- Outlook reconfirmed: mid single-digit % revenue growth and a near-stable ooEBITDA margin (proviso: pandemic situation increasingly improves with a return to normality from H2 onwards)

German real estate market:

- Continued positive price trend and increasing demand for residential real estate
- Uncertain development in the commercial real estate market
- Covid-19 pandemic has underscored the advantages of digitisation

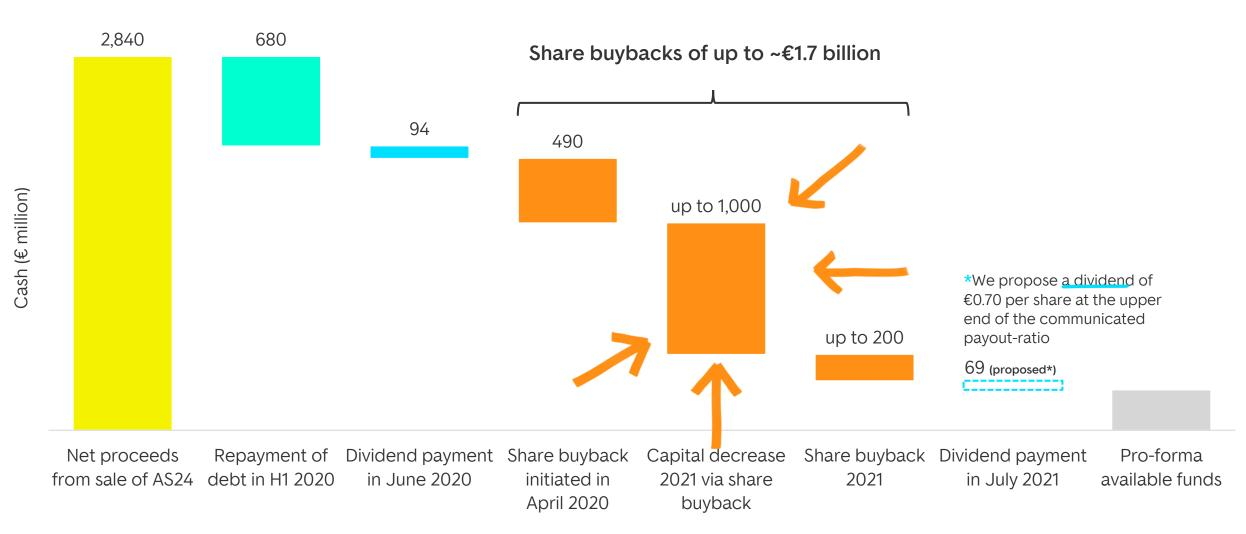
389,198 IS24 listings end of Feb-21 +0.7% vs. Dec-20 -5.4% vs. Feb-20	14.0m IS24 monthly users desktop+mobile (Feb-21)* +33.3% vs. Dec-20 -2.4% vs. Feb-20
20,093 professional customers end of Feb-21 +0.4% vs. Dec-20 +4.3% vs. Feb-20	102.8m IS24 monthly sessions (Feb-21) +32.0% vs. Dec-20 -2.6% vs. Feb-20

*Due to change of provider, usage of Google Analytics data; not deduplicated





We reconfirm our previously announced capital return roadmap – with the up to €1.0bn capital decrease transaction as the key pillar



What we achieved in 2020 will translate into attractive growth in 2021 and beyond

Focus on what matters


Partnership Increased customer base Created more value for agents than ever Digitisation Enabled transactions for agents Had consumers pro-actively participate Launched key product and market initiatives ... Innovation T ... and prepared ground for 2021 Enhanced RLE through immoverkauf24 Integration Enhanced customer relationships through **FLOWFACT** Reinvest(ed) into the business Capita Return(ed) capital to shareholders

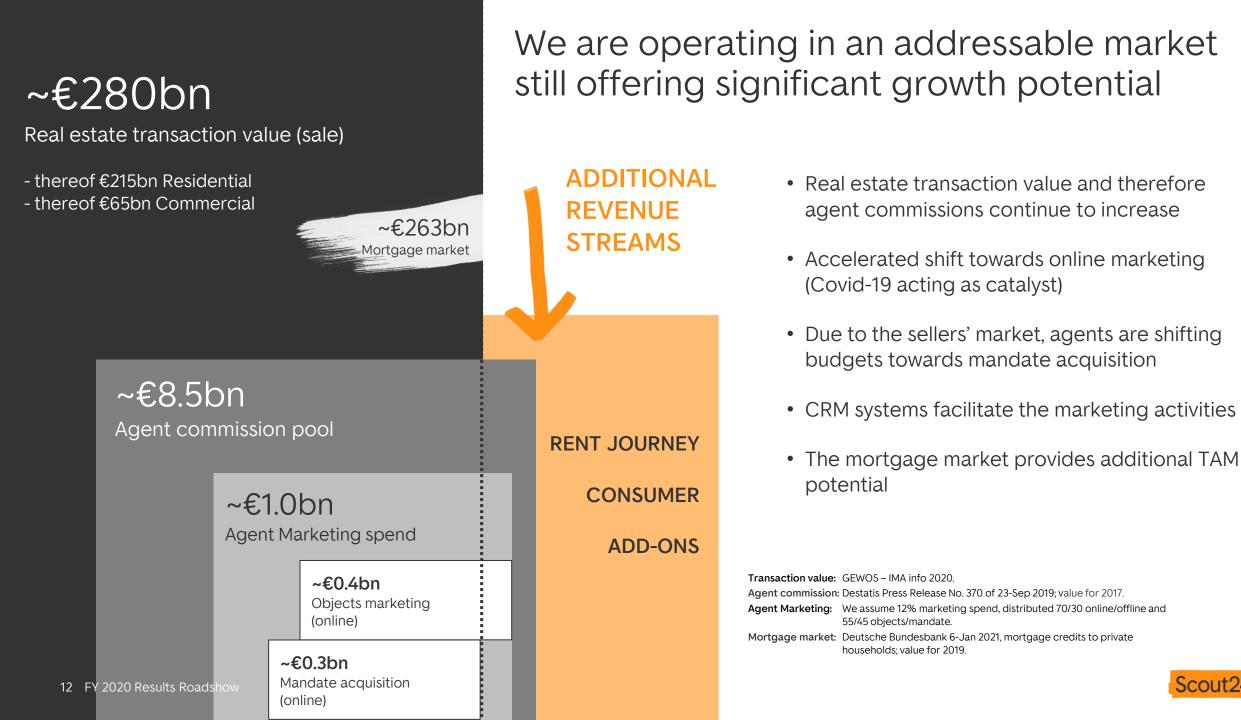
Pursue(d) opportunistic M&A strategy

10 FY 2020 Results Roadshow | 30-31 March 2021

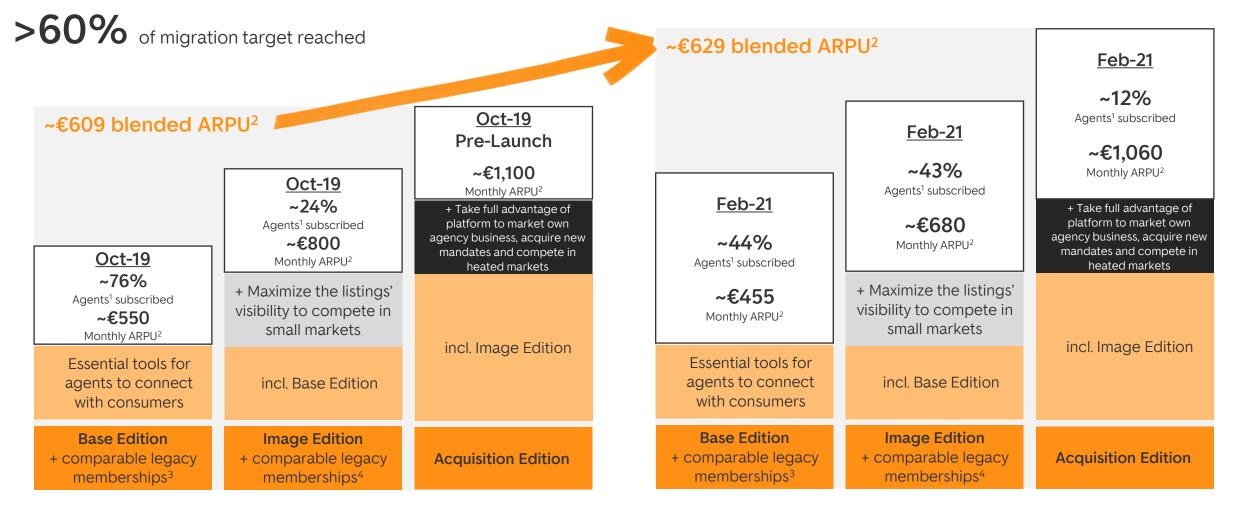
Scout24

More on 2020 developments market, business financials & ESG





Our residential <u>agents</u> are quickly moving up the membership ladder in an accelerated migration effort, leaving comfortable headroom for ARPU increases



1. ~13,300 Residential Agents (for Oct-19 without finance partners) without property managers

2. Membership contract ARPU only, excluding revenues from additional value added services

3. Including all other legacy memberships except those under 4

4. Including legacy memberships MY5 + Top List All

With the strategic moves we made in 2020 to target homeowners, we moved closer to the transaction than ever before

~42.5m

residential units* in Germany *Destatis Press Release No. 281 of 29-Jul 2020; value for 2019

~19m

owner-occupied units (with a home ownership rate of 45%*, Germany ranks second to last in the OECD)

*Deutsche Bundesbank, January 2020

626,000

German residential real estate transactions* in 2020 (without landplots) ~1,000,000 homeowners on IS24 each month (~7% of UMV according to own survey)

~500,000 IS24 registered and addressable homeowners (end of December)

~72,800 realtor leads in 2020, generating €17.5m of RLE revenues

~900

transactions (commission-share RLE)



FLOWFACT is key to our ecosystem strategy driving recurring agent revenues, customer engagement and digital sales

FLOWFACT is a leading real estate CRM software player in Germany

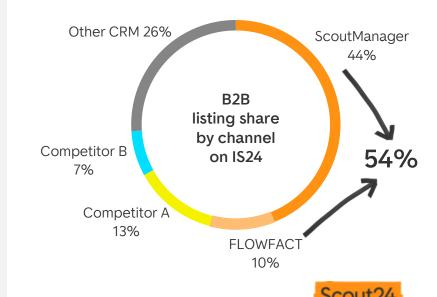
- The most modern SaaS CRM solution in the market
- Migration of customers from the legacy on-premise solution ongoing
- ScoutManager transition will help achieve critical mass

Owning FLOWFACT has various advantages for IS24

- Superior IS24 product experience vs. other portals
- Digital sales of IS24 products
- Churn prevention at IS24
- Tap into real estate transactions outside of IS24



of all FLOWFACT seats are already using the cloud solution





We are making significant progress with consumers in the rent journey - in a supplyconstrained market

- ~1/3 of MieterPlus+ memberships are generated via the listing search; significant uptake with free-to-list (first 48 hours exclusive for MieterPlus+ members)
- Extended customer life cycle, slightly lower ARPU: Terms of the MieterPlus+ membership: 2 / 6 / 12 months (note: according to IS24 data, 52% of seekers search for >2 months)
- Product features: application portfolio, check-yourchances, exclusive listings, viewings planner, deposit guarantee, emergency key service, tenancy law consulting

~3.2m

Rent transactions in Germany p.a.

~166,500

IS24 residential rent listings (Feb-2021)

~117,500

<u>_Miete</u>r**Plus⁺** members (Feb-2021)

18€

Mieter Plus⁺ monthly ARPU (Feb-2021)

39m€

FY 2020 total rent consumer subscription revenues (+30% yoy)



We intensified our future investments reflecting a more diversified IS24-focused revenue base

(€m)	FY 2020	FY 2019	+/-
Revenues	353.8	349.7	+1.2%
Own work capitalised	21.9	14.0	+57.1%
Personnel	-71.4	-72.8	-1.9%
Marketing	-31.1	-30.4	+2.2%
IT	-17.1	-14.1	+20.9%
Other operating costs	-43.9	-37.0	+18.6%
Total operating effects ¹	-163.5	-154.4	+5.9%
ooEBITDA	212.3	209.3	+1.4%
ooEBITDA-margin	60.0%	59.9%	+0.1pp

1 Other operating income to small extent included in other operating costs items

17 FY 2020 Results Roadshow | 30-31 March 2021

Strong increase in **own work capitalised** due to focus on IS24 and accelerated product roll-out

Operating effects development mainly driven by increased IT and other operating costs

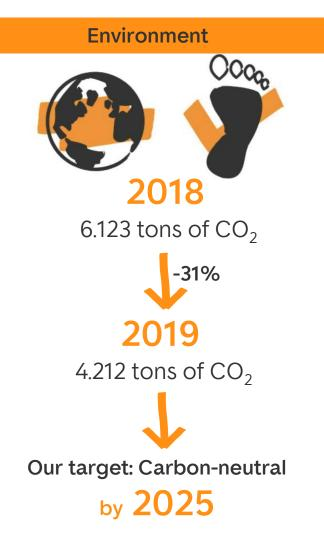
- Growth in **IT costs** due to transfer to the cloud
- Other operating costs mainly affected by external labour and selling costs and by Covid-19 bad debt provisions
- Marketing costs increased due to Q3 marketing campaign and performance marketing activities

2020 operating effects include **dis**synergies of €3.4m

Short-term Covid-19 cost savings were realised and structural cost efficiencies leveraged



Besides climate protection, diversity & inclusion has been one of our top priorities on our sustainability agenda in 2020



Social					
	FY 2020	FY 2019	Change		
Adjusted gender pay gap ¹ (%)	_	~2%	-2pp		
Women in management positions ² (% of all management positions)	34%	30%	+4pp		
Fathers on parental leave (% of all employees on parental leave ³)	47%	41%	+6pp		
Level of workforce ⁴ internationality (% of all employees)	25%	25%	same		

1) Relative difference in average compensation between our male and female employees by hierarchical level and function; excluding FLOWFACT, excluding immoverkauf24

2) All management levels from team leader to VP; excluding the Management Board, excluding FLOWFACT and IV24

 3) From 2020 onwards, with FLOWFACT and IS24 Austria; in 2019, only IS24 Germany and Scout24 AG
 4) Active employees and employees with dormant contracts including students: ratio non-German: German.

Governance

- Detailed Corporate
 Governance report
- Effective **compliance** & risk management system in place
- Constant employee dialogue
 and transparency
- Culture DNA with clearly defined
 core values
- Code of Conduct
- Diversity Charter
- Active engagement with ESGratings since 2020








Next events:

12 May 2021: Publication of Q1 2021 results 8 July 2021: AGM



Scout24

Ursula Querette Head of Investor Relations | Tel +49 89 262 02 4939 | ir@scout24.com