Making a

difference

Analyst Call – Results for Q1 2023 4 May 2023



Disclaimer

This document has been issued by Scout24 SE (the "Company" and, together with its direct and indirect subsidiaries, the "Group") and does not constitute or form part of and should not be construed as any offer or invitation to sell or issue, or any solicitation of any offer to purchase or subscribe for, any securities of the Company, nor shall any part of it nor the fact of its distribution form part of or be relied on in connection with any contract or investment decision, nor does it constitute a recommendation regarding the securities of the Company or any present or future member of the Group.

All information contained herein has been carefully prepared. However, no reliance may be placed for any purposes whatsoever on the information contained in this document or on its completeness. No representation or warranty, express or implied, is given by or on behalf of the Company or any of its directors, officers or employees or any other person as to the accuracy or completeness of the information or opinions contained in this document and no liability whatsoever is accepted by the Company or any of its directors, officers or employees nor any other person for any loss howsoever arising, directly or indirectly, from any use of such information or opinions or otherwise arising in connection therewith.

The information contained in this presentation is subject to amendment, revision and updating. Certain statements,

beliefs and opinions in this document are forward-looking, which reflect the Company's or, as appropriate, senior management's current expectations and projections about future events. By their nature, forward-looking statements involve a number of risks, uncertainties and assumptions that could cause actual results or events to differ materially from those expressed or implied by the forward-looking statements. These risks, uncertainties and assumptions could adversely affect the outcome and financial effects of the plans and events described herein. Statements contained in this document regarding past trends or activities should not be taken as a representation that such trends or activities will continue in the future. The Company does not undertake any obligation to update or revise any information contained in this presentation (including forward-looking statements), whether as a result of new information, future events or otherwise. You should not place undue reliance on forward-looking statements, which speak only as of the date of this document.

This document is not an offer of securities for sale in the United States of America. Securities may not be offered or sold in the United States of America absent registration or an exemption from registration under the U.S. Securities Act of 1933, as amended. Neither this document nor any copy of it may be taken or transmitted into the United States of America, its territories or possessions or distributed.

directly or indirectly, in the United States of America, its territories or possessions or to any US person.

By attending, reviewing or consulting the presentation to which this document relates or by accepting this document you will be taken to have represented, warranted and undertaken that you have read and agree to comply with the contents of this notice.

Nothing in this document constitutes tax advice. Persons should seek tax advice from their own consultants or advisors when making investment decisions.

The Q1 2023 figures contained in this document were neither audited in accordance with §317 HGB nor reviewed by an auditor.

Off to a good start into 2023

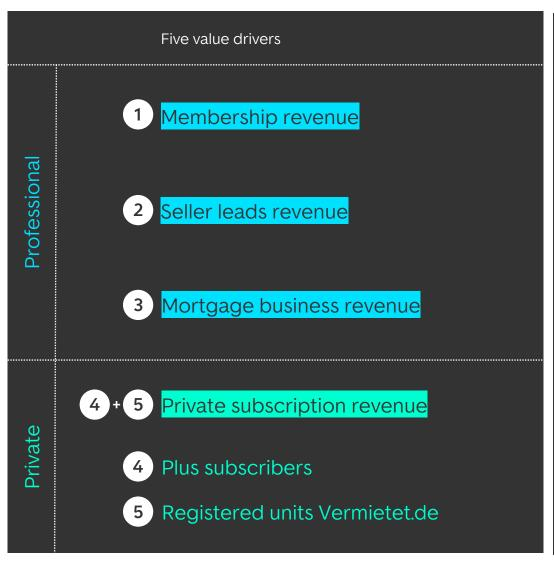
- Good start into the year with 13% revenue and 16% ooEBITDA y-o-y growth respectively
- Agent membership business continues growth momentum –

 16.5% membership revenue growth reflecting strong demand for IS24 core products and new customer wins
- Innovation: integrating professional valuation products into agent membership packages to drive price transparency in the current "bidask gap environment"
- Seller Leads & Mortgage business facing continued muted demand
- 16% ooEBITDA growth fueled by product mix and operating leverage
- Adjusted EPS grew strongly by 27%, reaching €0.56
- Confirming full year guidance of 12% revenue growth and 13% ooEBITDA growth

Q1 2023 reflects strong momentum in our core business and continued customer growth



Strong growth in memberships and Private subscriptions; Seller and Mortgage Leads facing muted demand

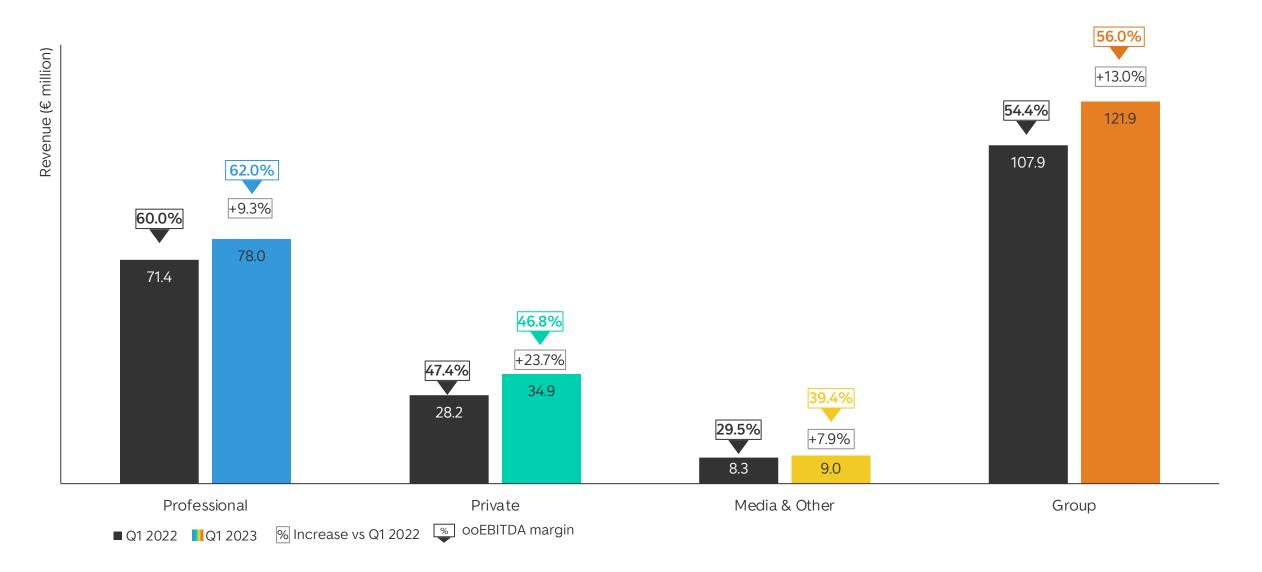






Remainder of revenues generated in: Professional: PPA Private: PPA + Other

Strong growth in all three segments contributed to 13% group revenue growth





Professional segment performance is driven by accelerating growth in subscriptions

(€m)	Q1 2023	Q1 2022	+/-
Professional revenue	78.0	71.4	+9.3%
of which subscriptions	70.8	64.0	+10.7%
thereof membership	61.4	52.7	+16.5%
thereof seller leads	9.4	11.3	-16.7%
# Customers (period average)	21,703	20,854	+4.1%
Resulting ARPU (in €)	1,088	1,023	+6.3%
of which PPA	3.6	2.9	+23.0%
of which Other (Mortgage)	3.6	4.4	-19.6%
Professional ooEBITDA	48.4	42.8	+12.9%
Professional ooEBITDA margin	62.0%	60.0%	+2.0pp

Growth driven by a combination of customer growth, rate card and product upgrades

Seller leads & Mortgage impacted by muted customer demand due to challenging market environment

PPA growth remains strong due to high level of inventory and longer standing times

ooEBITDA margin increased due to product mix and reduced level investment into Seller Leads

Private segment growth is fuelled by continued strong subscriber growth and PPA growth

(€m)	Q1 2023	Q1 2022	+/-
Private revenue	34.9	28.2	+23.7%
of which subscriptions	17.0	13.8	+23.6%
# Customers (period average)	342,037	283,567	+20.6%
Resulting ARPU (in €)	16.6	16.2	+2.5%
of which PPA	11.8	8.9	+32.3%
of which Other (Schufa, RRI)	6.0	5.5	+10.0%
Private ooEBITDA	16.3	13.4	+22.2%
Private ooEBITDA margin	46.8%	47.4%	-0.6рр

Further strong customer wins due to great demand in the rent market

Subscriptions growth continues to be driven by new customers with slightly increasing ARPU

Strong PPA reflecting continued high inventory and longer average standing times

ooEBITDA margin decreased slightly due to increased marketing investment for specific product groups and new campaigns in Q1 2023

ooEBITDA grew strongly by 16% fueled by favorable product mix and operating efficiency

(€m)	Q1 2023	Q1 2022	+/-
Revenues	121.9	107.9	+13.0%
Own work capitalized	6.2	7.3	-14.2%
Personnel costs	-24.4	-22.3	+9.1%
Marketing costs	-12.8	-13.7	-6.4%
IT costs	-5,2	-5,3	-0.3%
Selling costs	-9.7	-6.8	+42.8%
Other operating costs	-7.8	-8.5	-8.1%
Total operating effects	-59.9	-56.5	+6.0%
ooEBITDA	68.2	58.6	+16.3%
ooEBITDA margin	56.0%	54.4%	+1.6pp

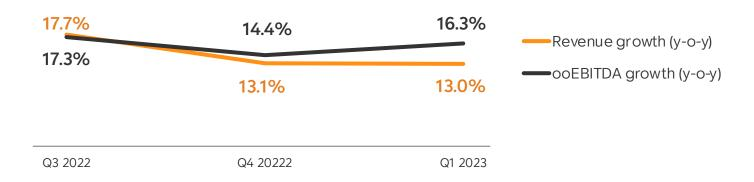
Own work capitalized decreased due to reduced level of investments


Focus on efficiency – operating effects grew at only 6% due to cost control

Selling costs increased due to lead cooperation agreements and increased costs for credit checks as part of strategy to test products

Expanded operating leverage in Q1 2023 –

on the back of strength in the core business and completing investment period ooEBITDA growth meaningfully outpaced revenue growth in Q1 2023...





Adjusted EPS grew strongly by 27%

(€m)	Q1 2023	Q1 2022	+/-
Ordinary operating EBITDA	68.2	58.6	+16.3%
Non-operating effects	-10.0	-5.0	+99.1%
Reported EBITDA	58.2	53.6	+8.6%
D&A	-8.0	-7.5	+6.0%
EBIT	50.2	46,1	+9.0%
Financial result	-2.7	-16.6	-84.1%
Earnings before tax	47.6	29.4	+61.9%
Taxes on income	-10.5	-9.3	+12.3%
Net income	37.1	20.1	+84.5%
Basic EPS in €	0.50	0.25	+102.4%
Adjusted EPS in €	0.56	0.44	+27.3%
Weighted av. # shares	73.6	80.7	-8.8%

Non-operating effects increased due to costs for organisational changes

Improved financial results as 2022 included one-off costs related to closure of Spezialfond

Confirming previous guidance for FY2023 despite macro uncertainties

Scout24 Group
2023E

12%

Revenue growth

13%

Ordinary operating EBITDA growth

Q&A



Scout24

Annual General Meeting 22 June 2023 Q2/H1 2023 results 8 August 2023

Filip Lindvall – Director Group Strategy & Investor Relations ir@scout24.com