Make it happen!

Investor Presentation Post Q1 2020 Pre AGM



Disclaimer

This document has been issued by Scout24 AG (the "Company" and, together with its direct and indirect subsidiaries, the "Group") and does not constitute or form part of and should not be construed as any offer or invitation to sell or issue, or any solicitation of any offer to purchase or subscribe for, any securities of the Company, nor shall any part of it nor the fact of its distribution form part of or be relied on in connection with any contract or investment decision, nor does it constitute a recommendation regarding the securities of the Company or any present or future member of the Group.

All information contained herein has been carefully prepared. However, no reliance may be placed for any purposes whatsoever on the information contained in this document or on its completeness. No representation or warranty, express or implied, is given by or on behalf of the Company or any of its directors, officers or employees or any other person as to the accuracy or completeness of the information or opinions contained in this document and no liability whatsoever is accepted by the Company or any of its directors, officers or employees nor any other person for any loss howsoever arising, directly or indirectly, from any use of such information or opinions or otherwise arising in connection therewith.

The information contained in this presentation is subject to amendment, revision and updating. Certain statements, beliefs and opinions in this document are forward-looking, which reflect the Company's or, as appropriate, senior management's current expectations and projections about future events. By their nature, forward-looking statements involve a number of risks, uncertainties and assumptions that could cause actual results or events to differ materially from those expressed or implied by the forward-looking statements. These risks, uncertainties and assumptions could adversely affect the outcome and financial effects of the plans and events described herein. Statements contained in this document regarding past trends or activities should not be taken as a representation that such trends or activities will continue in the future. The Company does not undertake any obligation to update or revise any information contained in this presentation (including forward-looking statements), whether as a result of new information, future events or otherwise. You should not place undue reliance on forward-looking statements, which speak only as of the date of this document.

This document is not an offer of securities for sale in the United States of America. Securities may not be offered or sold in the United States of America absent registration or an exemption from registration under the U.S. Securities Act of 1933, as amended. Neither this document nor any copy of it may be taken or transmitted into the United States of America, its territories or possessions or distributed, directly or indirectly, in the United States of America, its territories or possessions or to any US person.

By attending, reviewing or consulting the presentation to which this document relates or by accepting this document you will be taken to have represented, warranted and undertaken that you have read and agree to comply with the contents of this notice.

Nothing in this document constitutes tax advice. Persons should seek tax advice from their own consultants or advisors when making investment decisions.

Quarterly figures are unaudited. All numbers regarding the 2019 segment structure are unaudited and preliminary only, if not otherwise stated.

How we made it happen in Q1 2020





Strong start into 2020

- Successful growth strategy
- Resilience in turbulent market environment



Comprehensive Covid-19 action programme

- Supporting our real estate partners
- ✓ Strengthening our market position
- Cost efficiency measures



Successful closing of AS24 sale on 31 March 2020

- √ €2.84 billion net cash proceeds
- Started debt repayment and share buyback programme



Reconfirming cash return to shareholders

- ✓ €0.90 2019 dividend per share
- √ €1.69 billion cash distribution to shareholders in 2020/21 via share buybacks



We delivered strong Q1 performance across all metrics Q1 2020 highlights for continuing operations

€89.1m +5.6%

revenue from continuing operations (Group and IS24)

64.6% +5.2pp

ordinary operating EBITDA margin (IS24) €729 +9.6%

monthly ARPU with residential real estate partners (including agents, property managers and finance customers)

€1,811 +6.8%

monthly ARPU with business real estate partners

19,428

customers (residential and business real estate partners)

14.7m +11.4%

unique monthly visitors (multiplatform) on IS24

103.6m

sessions per month (Germany)

340,000

registered homeowners (growth rate since CMD)

And we are using our strong position to support our partners

3-pillar Covid-19 action programme:

- Liquidity plus
- Listings plus
- Leads plus



- Increasing relaxation on contact restrictions
- Increasing supply: professional listings +3.0% vs. pre-Covid levels



Homeowners

- Increasing supply: for-sale listings back to pre-Covid levels
- Increasing demand: residential sale enquiries +9% vs. pre-Covid levels
- Free homeowner leads to agents in Q2 ("leads plus")





Consumers

- Increasing search activity: sessions +7%; exposé impressions +12% vs. pre-Covid levels
- Increasing demand for moving services
- Premium membership revenues in recovery mode in May
- Private listings up >20% vs. pre-Covid levels (mainly due to "listings plus")

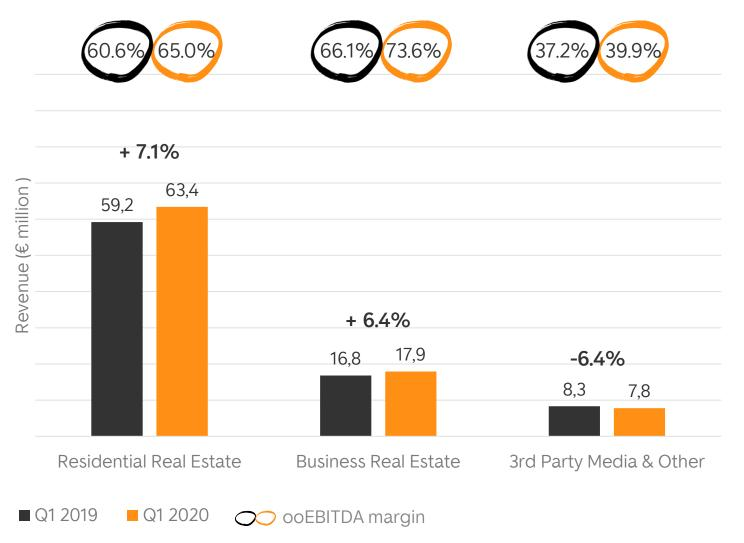


ImmoScout24 delivered a strong EBITDA margin increase in Q1 2020 Performance cockpit

	Ext	External Revenue			ooEBITDA			ooEBITDA margin		
(€m)	Q1 2020	Q1 2019	+/-	Q1 2020	Q1 2019	+/-	Q1 2020	Q1 2019	+/-	
New Scout24 Group (continuing)	89.1	84.4	+5.6%	55.1	48.2	14.4 %	61.8 %	57.1 %	+4.7 Pp	
ImmoScout24 (continuing)	89.1	84.3	+5.6%	57.5	50.1	+14.8%	64.6%	59.4%	+5.2 pp	
AutoScout24 (discontinued)	56.7	64.4	-11.9%	15.8	23.1	-31.5%	27.7%	35.7%	-8.0 pp	
Old Scout24 Group	145.9	148.8	-2.0%	70.9	70.9	-0.1%	48.6%	47.7%	+0.9 pp	



All three segments contributed to the increase in EBITDA margin Segment performance cockpit





We delivered strong ARPU growth Adjusted residential real estate ARPU calculation



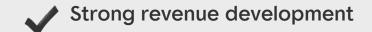
	Q1 2020	Q1 2019	Change
Residential real estate partners (# of core-customers ¹ end of period)	16,680	16,201	+3.0%
- thereof residential agents and property managers	15,289	14,841	+3.0%
- thereof finance partners	1,391	1,360	+2.3%
Residential real estate partner ARPU² (€/month)	729	666	+9.5%
- Residential agent and property manager ARPU² (€/month)	707	649	+8.9%
- Finance partner ARPU² (€/month)	974	914	+6.6%
Business real estate partners (commercial agents, project developers, new home builders) (# of core-customers¹ end of period)	2,748	2,809	-2.2%
Business real estate partner ARPU² (€/month)	1,811	1,695	+6.8%

¹ Customers with a running contract containing an obligation for payment which entitles the customer to publish more than one object within the runtime of the contract

² Average revenue per user per month, calculated by dividing the revenue generated with the respective core customer in the reported period by the average number of core customers in this period (calculated from the opening and closing balance) further divided by the number of months in the corresponding period

We achieved a 62% Group ooEBITDA margin Efficient cost savings

(€m)	Q1 2020	Q1 2019	+/-
Revenues	89.1	84.4	+5.6%
Own work capitalised	5.4	3.0	+79.7%
Personnel	-20.7	-22.9	-9.7%
Marketing	-8.2	-8.0	+2.5%
IT	-4.0	-3.0	+31.8%
Other operating costs	-6.4	-5.2	23.8%
Total operating cost	-39.4	-39.2	+0.5%
Ordinary operating EBITDA	55.1	48.2	+14.4%
Ordinary operating EBITDA-margin	61.8%	57.1%	+4.7pp

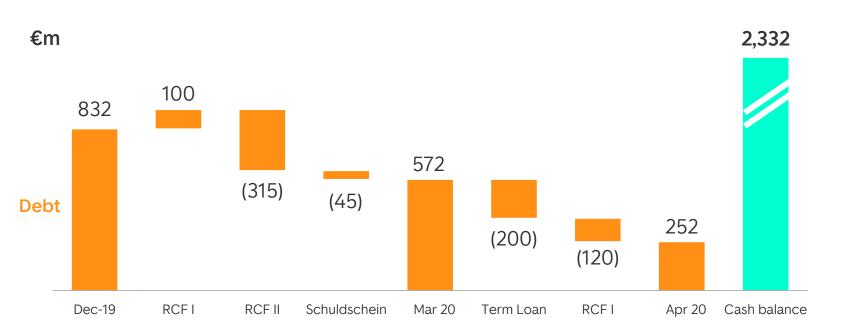


- Comparatively higher own work capitalised (project developments)
- Cost efficiency measures
 (decreasing operating personnel
 and almost flat marketing
 expenses) more than compensating for the increased IT-costs
- Group functions contributed €2.4 million to the costs



We have a fortress balance sheet with excess cash



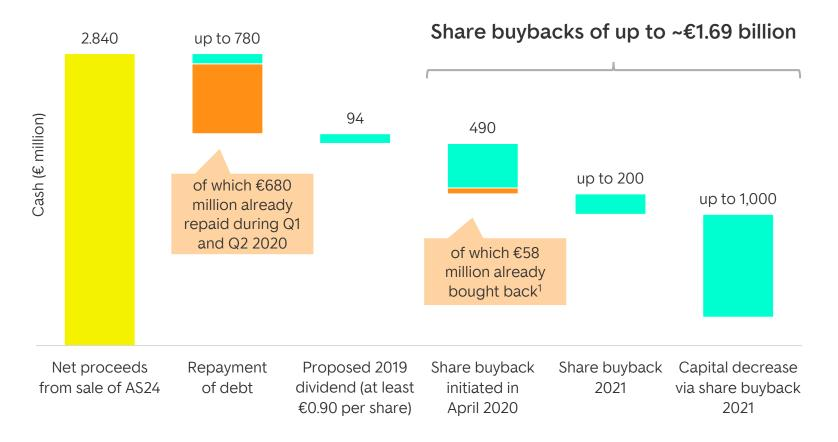


Debt structure	Loan volume 31/03/2020* (€m)	Loan volume 01/04/2020 (€m)
Term Loan	300	100
RCF I (drawn)	120	0
RCF I (undrawn)	80	200
RCF II (drawn)	0	0
RCF II (undrawn)	500	500
Schuldschein	152	152

^{*} Including cash in transit (Term Loan €200m; RCF I €120m)



We reconfirm up to €1.69bn capital distribution to shareholders via share buybacks ...



- €680 million already repaid
- Reconfirming 2019 dividend payout proposal of €94.3 million
- Reconfirming capital distribution to shareholders via share buybacks in 2020-2021 of up to €1.69 billion



Reconfirming debt repayments of up to €780 million

¹ Buyback volume as of 23 April 2020

... to be voted on at the AGM on 18 June Agenda points corresponding to capital return plan



Resolution on the distributable profit of Scout24 AG

- Distribution of a dividend of total amount of € 94,325,514.30 for the expired financial year 2019, ...
- Equalling a dividend of at least € 0.90 per no-par value share entitled to dividends.

Reduction of the registered share capital through redemption of shares

- Pay-out volume available in total for the purchase of treasury shares (without incidental purchase costs) amounts to up to € 1bn.
- Purchase shall take place by way of a public purchase offer addressed to all shareholders; shares to be purchased and redeemed between 1 February 2021 at the earliest and the end of 30 June 2021 at the latest.

Authorisation to purchase treasury shares

- Scout 24 AG to be authorised until 17 June 2025 to purchase treasury shares up to a total of 10% of the existing share capital.
- Authorisation may be exercised in whole or in installments, once or several times.



Our long-term strategy is clear: we will further drive the real estate ecosystem in Germany



We expand our No. 1 market position in Germany



We develop innovative, smart products and expand our TAM



We collect more data, and increase market transparency



We build a comprehensive ecosystem for sale and rent



We drive ARPU through new membership models and our value-add offering



We strengthen our position in private listings



Make it happen!

Next dates

18 June 2020: Virtual AGM 2020 (Shareholders who have duly registered can follow the AGM in full in audio and video on the Internet.)

13 August 2020: Publication of H1 2020 results

Contact

Ursula Querette Head of Investor Relations

Telephone +49 89 444 56 3278 Fax +49 89 444 56 193278 ir@scout24.com www.scout24.com



